RENT TO RENT ANALYSIS

REPORT

 \mathbf{Q} R2R deal, HARROW $\stackrel{\blacksquare}{=}$ 2 $\stackrel{\mathbf{f}}{=}$ 2000





EMPOWERING YOU TO MAKE SMART PROPERTY DECISIONS FASTER

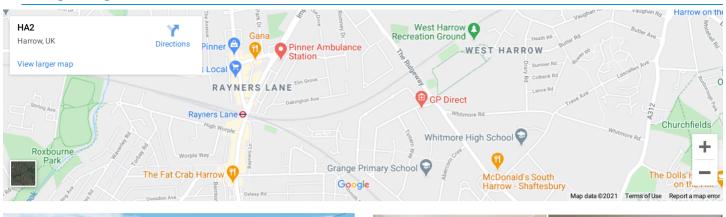
PROPERTY DEALS INSIGHTS WILL SAVE YOU TIME AND MONEY BY GIVING YOU ACCESS TO HOT DEALS AND IN-DEPTH INFORMATION IN JUST A FEW CLICKS.

SEE HOW THE NUMBERS STACK UP!





Property Details







2 BED R2R DEAL IN HARROW HA2 | Rent to Landlord - 2000

Modern Development - First Floor Flat - Two Bedrooms - Modern Fitted Kitchen with Open Plan Living - Family Bathroom - Gas Central Heating - Gated Parking - Great Location - Few Minutes Walk to Northwick Park & Kenton Tube Stations - Very Close to Northwick Park Hospital & Sainsburys Supermarket - Mid Jan 2021 Modern Development - First Floor Flat - Two Bedrooms - Modern Fitted Kitchen with Open Plan Living - Family Bathroom - Gas Central Heating - Gated Parking - Great Location - Few Minutes Walk to Northwick Park & Kenton Tube Stations - Very Close to Northwick Park Hospital & Sainsburys Supermarket - Mid Jan 2021

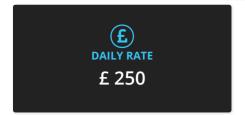
📶 Town : HARROW 🌎 Property Type : Semi-Detached 🔀 No of rooms : 2

Agent Name: PDI Agent Spent Spent Number: 794949166

NEW AGE



RENT 2 RENT ANALYSIS - AT 80 % OCCUPANCY







ANNUAL RETURNS
£ 34004



র্না GROSS MONTHLY PROFIT 47%

ONE OFF INVESTMENT	£ 7897
Finders fee	£ 3997
Security Deposit	£ 1750
Furniture	£ 1500
Accessories	£ 300
Electricals	£ 250
Photograph & Other Items	£ 100
Net Investment	£ 6147

MONTHLY EXPENSES	£ 3250
Bookings Fees	£ 913
Cleaning & Laundry	£ 0
Insurance	£ 10
Utilities	£ 185
Council Tax	£ 57
Rent to Landlord	£ 2000
Card Processing	£ 85
Management Costs	£ 0



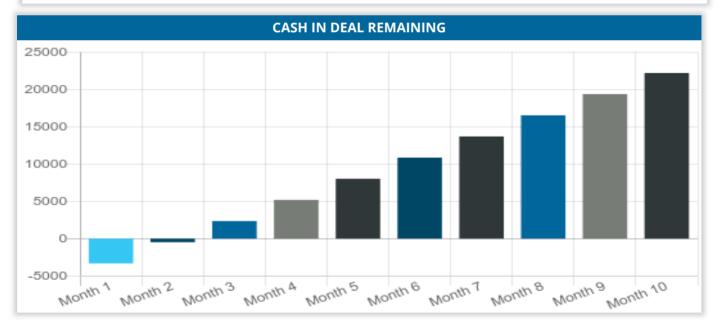
RENT 2 RENT ANALYSIS - AT 80 % OCCUPANCY

2 NUMBERS OF MONTHS TO PAYBACK INVESTMENT

-53.9 %
RETURN ON INVESTMENT % 1ST YEAR

1,559.54 % RETURN ON INVESTMENT % OVER 3 YEARS

MONTHLY	MONTHLY PROFITS (£)
Month 1	£ -3313
Month 2	£ -480
Month 3	£ 2354
Month 4	£ 5188
Month 5	£ 8021
Month 6	£ 10855
Month 7	£ 13689
Month 8	£ 16522
Month 9	£ 19356
Month 10	£ 22190





Local Area Analysis

AVERAGE ASKING RENT BY PROPERTY TYPE				
Area	Average Price	Type of Property		
Harrow	£ 1,225	Flat		
Harrow	£ 1,711	Terraced house		
Harrow	£ 1,372	Apartment		
Harrow	£ 885	Studio		
Harrow	£ 1,294	Maisonette		
		Items per page: 5 ▼ 1 – 5 of 16 〈 〉		

AVERAGE ASKING PRICES BY PROPERTY TYPE				
Area	Average Price	Type of Property		
Harrow	£ 408,278	Apartment		
Harrow	£ 334,819	Flat		
Harrow	£ 568,331	Terraced house		
Harrow	£ 661,149	Semi-detached house		
Harrow	£ 346,171	Maisonette		
		Items per page: 5 ▼ 1 − 5 of 17 < >		



AVERAGE ASKING PRICES BY NO. OF BEDS					
Area	One Beds	Two Beds	Three Beds	Four Beds	Five Beds
Harrow	£ 308,107	£ 361,808	£ 604,035	£ 724,250	£ 832,408

AVERAGE MONTHLY RENT BY NO. OF BEDS					
Area	One Beds	Two Beds	Three Beds	Four Beds	Five Beds
Harrow	£ 1,072	£ 1,358	£ 1,723	£ 1,941	£ 2,125

AVERAGE YIELD FOR BTL					
One Beds	Two Beds	Three Beds	Four Beds	Five Beds	
4.2 %	4.5 %	3.4 %	3.2 %	3.1 %	
		One Beds Two Beds	One Beds Two Beds Three Beds	One Beds Two Beds Three Beds Four Beds	One Beds Two Beds Three Beds Four Beds Five Beds



